



Synergies in action: The power of collaboration


Enhancing Care with Allied Health Support Roles: Strategies and Benefits


Jaki Thornhill – Director, Allied Health
Providence Health Care



Providence Health Care

Provide care in facilities located on the unceded, ancestral and traditional territories of the x^wməθk^wəy'əm (Musqueam), Skwxwú7mesh (Squamish), and səlilwətał (Tsleil-Waututh) Nations.







Three Models of Care



TIM – The Independence Model

TIM utilizes a therapy lead and rehabilitation assistants to promote function holistically from day 1.

Goals:

- Improve patient function
- Support recruitment/retention through improved staff satisfaction

Positive outcomes include:

- 40% of medicine patients receiving net new functional support
- 86% of the surveyed staff expressed satisfaction
- 76% of the staff strongly agreed or agreed that TIM aided in enhancing their effectiveness and concentration at work



PEAR – Patients Eating and Recovering

PEAR utilizes a clinical diet technician (CDT) as an integrated member of the care team to support nutrition care delivery.

Goals:

- Help address malnutrition in hospital
- Optimize use of RD resources

Positive outcomes include:

- Improved rates of nutrition screening, food intake and weight monitoring
- Increase in appropriate dietitian referrals
- Reduction in food waste



SWA - Social Work Assistants

SWAs roles support psychosocial care through the completion of critical paper work, obtaining items to support discharge and acting as escort to appointments when appropriate.

Goals:

- Improve SW retention through improved satisfaction and morale
- Optimize use of SW resources

Positive outcomes include:

- Positive feedback from SW staff
- Increased funding for these roles (3 permanent and 2 temporary)



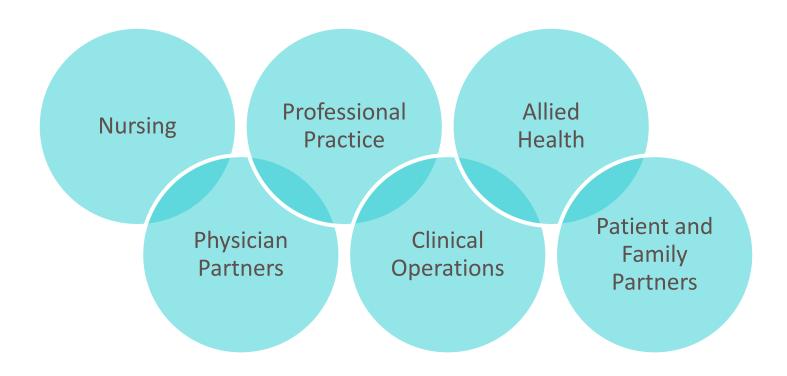
Keys to Success



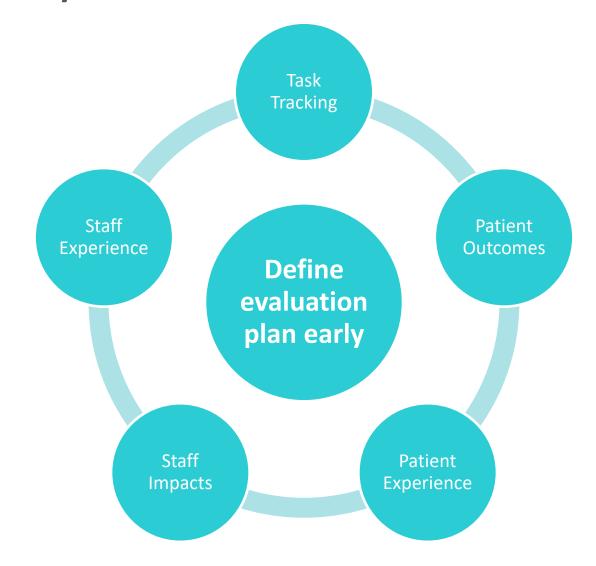
A Model of Care Approach

Initiate	What is the problem / opportunity we want to solve with a Model of Care?
Assess/Diagnose	Gather information on current state, patient needs
Design	Develop future state Model of Care recommendations
Prepare	Align Model of Care with Service Delivery Model
Implement	Deliver the change needed to implement the Model of Care
Evaluate	Evaluate effectiveness of care
Sustain	Optimize the Model of Care and improve as required

Collaboration at the Core



Evaluate, evaluate



Patient Admitted Patient supported

Patient returns home



In Closing...

A patient journey can be dramatically altered by factors beyond their medical needs.

New care models and the addition of support roles are key to meeting the complex care needs of those we serve.

Indershini Pillay – Director, Allied Health & Interprofessional Practice

Eddie Naranjo – Practice Consultant, Allied Health Scope

Teresa Robitaille – Professional Practice Leader, Social Work

And the many others who made these projects possible.



Questions?

